

**JMA** Remote Controls for duplicating quartz remote controls.

- Duplicate **fixed codes**.
- Frequencies 25 to 41 MHz.
- **4 remote controls in 1**. Duplicate four remote controls on a single JMA remote control.
- Copies the **code and the frequency** by proximity.
- Optional connection with a PC to work with JMARemotesPro software.

## A SINGLE REMOTE CONTROL FOR ALL FRQUENCIES

Without having to change the quartz crystal



## MULTI-FUNCTIONAL PC SOFTWARE JMAREMOTESPRO











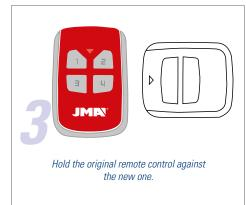
## **DUPLICATING SEQUENCE**

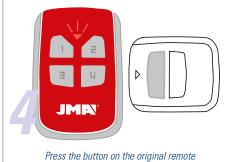


Press buttons 1 and 2 of the remote control copy simultaneously until the led flashes red. Release both buttons and wait for led red to turn off.




When the LED is off, press the button onto which you wish to make the copy. The LED will light up red.





Press the button on the original remote control you wish to copy. Hold the button until the LED on the new remote control flashes red.



Once the copy is complete, the M-Q+ remote control's power should be adjusted.

The M-Q+ remote control can operate within the 25 to 41 MHz frequency range. To adjust the power follow the next steps:





red led will light up and blink faster as you are reaching

the right amount of power.

